



02.08.2011

Low cost EMF Spectrum Analyzer Series SPECTRAN® 10xx

Cost-effective, easy-to-use LF measurement unit for the novice



Product of the year 2009

Our 3D magnetic-field measurement coil with homogeneous centre won the **first price** of Europe's biggest electronic newspaper "Elektronik" at the category passive components.

This coil is installed in each NF-Spectran unit.









Specifications

SPECTRAN® NF-1010 (10Hz to 2kHz)

- Frequency range: 10Hz to 2kHz*
- Typ. level range E-Field: 1V/m to 2.000 V/m*
- Typ. level range H-Field: 10nT to 100.000nT*
- Typ. precision: 5% *
- Easy to use
- Superfast FFT spectrum analysis
- High-performance DSP (Digital Signal Processor)
- 3D magnetic field measurement
- Frequency and signal strength display!
- High-resolution multi-function display
- Incl. battery, charger & aluminum transportcase
- Dimensions (L/W/D): (260x86x23) mm
- Weight: 420gr
- Warranty: 10 years

SPECTRAN® NF-1010E (10Hz to 10kHz)

- Frequency range: 10Hz to 10kHz*
- Typ. level range E-Field: 1V/m to 2.000 V/m*
- Typ. level range H-Field: 10nT to 100.000nT*
- Typ. precision: 5% *
- REALTIME FFT spectrum display
- High-performance DSP (Digital Signal Processor)
- 3D magnetic field measurement
- Frequency and signal strength display!
- High-resolution multi-function display
- DIN/VDE 0848 Exposure limit calculation!
- Internet Flash Software-Updates
- USB 2.0 Interface
- Simultaneous M-Display X, Y, Z axes
- Average (AVG) measurement
- PEAK Hold
- Incl. battery, charger & aluminum transportcase
- ◆ Dimensions (L/W/D): (260x86x23) mm
- Weight: 420gr
- Warranty: 10 years

Application Examples Spectran NF-10xx Spectrum Analyzer

Analysis and measurement of:

- traction power
- power lines
- power cables
- harmonics





Description

CONFORMING TO STANDARDS

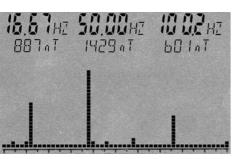
Real ANALYSIS:

Measurement of electric and magnetic fields in this price range has never been this PROFESSIONAL.

Find radiation sources in your surroundings. Find their respective frequencies and signal strengths, including direct display of exposure limits. This used to be impossible in this price category, professional units often costing several thousand euros and being excessively complicated in handling.

The highly complex calculations in spectrum analysis incl. exposure limit calculation is being performed, unnoticed in the background, by a high-performance DSP (digital signal processor).

Fast, handy, cost-effective, beautiful exterior and PRECISION - what more could you ask?



LF spectrum display and automatic multi-marker display on the digital screen of SPECTRAN® (Screenshot)

EXPOSURE LIMITS

At the push of a button:

Exposure limit calculation used to be a complex and awkward procedure even for the professional, as most of the time, a chaotic mixture of an abundance of different frequencies, modulations and signal strengths is present.

The indispensible, highly complex calculation of frequency-dependant exposure limits can ONLY be performed CONFORMING TO STANDARDS by a spectrum analyser with high-performance software. Not a problem for SPECTRAN® units: They can calculate even several authoritative exposure limits, precautionary limits and recommendations (simply selectable via a button) and display these as a practical bargraph display (including convergence display in percent!), while the measurement is running.

The attached SPECTRAN® screenshot demonstrates how it works: At the push of a button, the ICNIRP exposure limit has been chosen among the various available exposure limits. SPECTRAN® now automatically calculates convergence or excess of this limit. For achieving this, often thousands of complex calculations have to be performed per second, and a steady scan of the entire frequency range needs to be performed. A true nightmare for every processor. In our test case, the graphic display shows an approximation towards the ICNIRP limit by 6,06%. If you use a NF-5030 you can even cover the total ICNIRP-banwidth (depending on frequency). Hence, even the novice can perform exposure limit calculations ACCORDING TO STANDARDS without having to use complex tables and calculators.



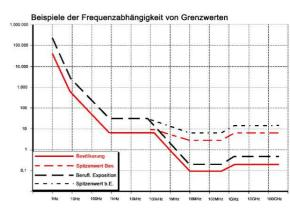
Spectrum ANALYSIS

Real ANALYSIS:

Professional EMF measurement devices use a frequency dependant measurement approach, the so-called spectrum analysis. In a certain frequency range, the individuals signals and their respective strengths are being broken down, for example into a "bargraph" display (see SPECTRAN® screenshot on the right). The height of the individual bars represents the corresponding signal strength. For the 3 strongest signal sources, SPECTRAN® can automatically displays the frequency and signal level, thanks to its "Auto Marker" feature. Of course, you can also setup the filter width and the frequency range to be analysed as you like

In the EMF (LF) spectrum shown here, a frequency range of approx. 20Hz to 60Hz from left to right is being analysed. During analysis, the Auto Marker feature has determined - fully automatic - two main signal sources:

Signal#1=30Hz at 45μT Signal#2=50 (mains power) at 75μT



Graphic display of frequency-dependant exposure limits.




SPECTRAN® displays exposure limits both as percentage as well as a bargraph display.

Lots of power: The rechargeable Aaronia NiMH battery

Superlong operating time:

The Aaronia NiMH high-performance battery has been developed specifically for the SPECTRAN® devices and is optimally suited for their requirements. Thanks to NiMH technology, the dreaded "Memory effect" is now a thing of the past, as with this power battery, maximum quality and long life have been our primary goals. Another reason why such a battery technology is necessary is the high power demand of the high-performance DSP used in all SPECTRAN® units, especially in the RF versions, which furthermore include very demanding RF receiving circuitry. Still, it is astounding that even when using the standard version of the Aaronia battery (1300mAh), continuous operation of the SPECTRAN® for approx. 4 hours is possible. The special version with 2200mAh (available at an extra charge) bumps this up to a stunning 7 hours! This is certainly a new all-time record for portable, battery-supplied spectrum analysers, or do you know a portable spectrum analyser which even remotely provides 7 hours of continuous operation with a single battery charge?

Naturally, the necessary battery charger is also included. At the same time, it can be used for operating the SPECTRAN® units with mains power. The battery charger is integrated into all SPECTRAN® units.



Aaronia REAL-3D magnetic field sensor

The new standard: 3D MEASUREMENT

Mismeasurement caused by wrongly adjusting the measurement device in space or troublesome and complex 3D calculations with a calculator are a problem of the past from now on, thanks to SPECTRAN® EMF (LF) measurement devices. All SPECTRAN® EMF measurement devices can measure magnetic fields directly in 3D! Starting with the SPECTRAN® NF-1010E, field strengths of the individual X, Y and Z axes can even be shown seperately. This has become possible thanks to the newest development from the Aaronia laboratories: Our high-tech REAL 3D miniature sensor coil. Consisting of a specially crafted nylon base with 3 independant windings made of ultra-thin, 0,05 mm! wire, it impresses with its extremely high sensitivity. It allows measurement of magnetic fields in all 3 spacial dimensions. The signal processor (DSP) of the SPECTRAN® performs the resulting highly complex calculations. You receive 3D measurement results which can otherwise only be achieved by using highly professional equipment.

INCLUDED WITH DELIVERY

- LF spectrum analyser SPECTRAN NF-10xx
- Sturdy aluminum-design carrycase (with custom padding!)
- 1300mAh Aaronia power battery with charger
- Exhaustive manual with lots of basic information, hints and exposure limit tables (PDF-document)



NIMIR RECHARGEABLE CYLINDRICAL BATTERY

Package contents SPECTRAN 10xx devices

SPECTRAN® NF (EMF) Spectrum Analyser APPLICATION EXAMPLES: Traction power, power lines and cables incl. harmonics, transformer, switching power supplies, RFID, TFTs, DSL etc. Various appliances in home and office.



	Entrance		Intermediate		Professional		Outdoor
Specifications base unit(1)	NF-1010	NF-1010E	NF-3010	NF-3020	NF-5010	NF-5030	NF-XFR
Frequency Range (min)	10Hz	10Hz	10Hz	10Hz	1Hz	1Hz	1Hz
Frequency Rance (max)	2kHz	10kHz	100kHz	400kHz	1MHz	30MHz ⁽²⁾	30MHz ⁽²⁾
Electric field [V/m] (min) (typical)	1V/m	1V/m	1V/m	1V/m	1V/m	0,1V/m ⁽²⁾	see opt. PBS2
Electric field [V/m] (max) (typical)	2.000V/m	2.000V/m	5.000V/m	5.000V/m	5.000V/m	20kV/m	see opt. PBS2
Magnetic field [Tesla] (min (typical)	10nT	10nT	1nT	1nT	1nT	1pT ⁽²⁾	see opt. PBS2
Magnetic field [Tesla] (max) typical	100μT	100µT	100µT	100µT	100µT	2mT ⁽²⁾	see opt. PBS2
Magnetic field [Gauss] (min (typical)	100µG	100µG	10μG	10μG	10μG	10nG ⁽²⁾	see opt. PBS2
Magnetic field [Gauss] (max) typical	1G	1G	1G	1G	1G	20G ⁽²⁾	see opt. PBS2
Analog input [V] (min) typical	_	-	_	2µV	2µV	200nV ⁽²⁾	200nV ⁽²⁾
Analog input [V] (max) typical	_	-	_	200mV	200mV	2V ⁽²⁾	2V ⁽²⁾
RBW (resolution bandwidth) (min)	1Hz	1Hz	1Hz	1Hz	1Hz	0,3Hz	0,3Hz
RBW (resolution bandwidth) (max)	1kHz	3kHz	30kHz	100kHz	300kHz	1MHz	1MHz
Demodulator	_	_	AM	AM	AM/FM	AM/FM	AM/FM
Units (additional units via PC software)	V/m, T, G	V/m, T, G	V/m, T, G	V, V/m, T, G	V, V/m, T, G, A/m	V, V/m, T, G, A/m	V, dBV
Detector	RMS	RMS	RMS/MinMax	RMS/MinMax	RMS/MinMax	RMS/MinMax	RMS/MinMax
Internal Datalogger (size). Expandable to 1MB (option 001)	-	-	64K	64K	64K	64K	harddisk
FFT resolution (points)	64	64	64	64	1024	1024	1024
Lowest Sample Time	50mS	50mS	50mS	50mS	10mS	10mS	10mS
Accuracy (typical)	5%	5%	5%	5%	3%	3%	3%
Highlights	370	376	376	3 /6	3 /6	3 /6	3 /6
Real-time remote control via USB							internal
	<u> </u>	V	√	√	✓ ✓	√	internal
Integrated electric (E) & isotropic magnetic (H) sensor/antenna		V	V			√	-
3D, 2D or 1D mode switchable (only magnetic field sensor)	-	V	V	V	V	V	✓
Calibration setup (selected antenna)	✓	V	V	V	V	V	√
Exposure limit calculation according to ICNIRP, BGV B11, BImSchV etc.	-	✓	✓	✓	✓	V	√
Extended full ICNIRP range	-	-	-	-	-	V	√
Suitable for Pre-Compliance test	-	-	-	-	-	V	√
Real-time limit calculation with simultaneous percentage display	-	✓	√	√	√	✓	Analyzer sw
Vector power measurement (I/Q) and True RMS	-	-	√	√	√	√	√
Enhanced DFT spectrum analysis	-	✓	√	√	√	√	✓
Simultaneously displays frequency and signal strength	-	-	√	√	√	✓	Analyzer sw
Up to 3 marker (showing both frequency and field strength)	-	✓	√	√	√	✓	unlimited
Jog Dial controlled manual marker readout	-	-	√	√	✓	√	key & touchpad
Linear or logarithmic spectrum display (log10, log100, log1000)	-	√	√	√	✓	√	unlimited
Automatic reference level adjustment (switchable)	-	√	√	√	√	√	√
Hold function	-	√	√	✓	√	√	unlimited
Free of charge firmware update (via Intenet)	-	✓	√	√	√	√	✓
Supports programming of custom P-Code & C++ based custom software	-	-	\checkmark	\checkmark	\checkmark	✓	\checkmark
High performance DSP (Digital Signal Processor)	\checkmark	√	✓	✓	✓	√	\checkmark
Large, high resolution multifunctional LCD (95mm)	✓	√	√	✓	√	$\sqrt{}$	14" TFT
Spectrum display (51x25 pixel)	✓	√	√	✓	✓	√	Analyzer sw
High resolution 50 segment bargraph (trend display)	✓	√	√	✓	√	√	Analyzer sw
Enhanced, much sharper Aaronia LCD display (3d generation)	-	-	-	-	-	√	14" TFT
Integrated battery charger (supports our optional LiPo battery)	√	√	√	√	✓	√	XFR charger
Internal speaker	Piezo	Piezo	/	✓	/	/	/

Please continue on next page
















NF-5030 NF-XFR

SPECTRAN® NF (EMF) Spectrum Analyser



APPLICATION EXAMPLES: Traction power, power lines and cables incl. harmonics, transformer, switching power supplies, RFID, TFTs, DSL etc. Various appliances in home and office

	Entrance		Intermediate		Professional		Outdoor
Connectors / Interface	NF-1010	NF-1010E	NF-3010	NF-3020	NF-5010	NF-5030	NF-XFR
SMA input (f) with high impedance	-	-	-	√	✓	√	√
USB 1.1/2.0	-	✓	√	✓	√	√	2x
Audio output (2,5mm jack)	√	✓	√	✓	✓	√	3,5mm jack
Charger plug (max. 15V)	√	✓	√	√	√	√	√
Jog Dial (easy usage of menu, marker and volume control)	-	-	√	√	√	√	key & touchpad
1/4" tripod connector	√	✓	√	✓	✓	√	in-Vehicle docking
Included In Delivery		"		1	·		
Integrated electric (E) & isotropic magnetic (H) sensor/antenna	√	✓	√	✓	✓	√	-
SPECTRAN 1300mAh rechargable battery (integrated)	√	✓	√	√	√	√	6 cell battery
Battery charger and power supply incl. international adapter set	√	✓	√	√	✓	√	no adapter set
Aluminum carrying case with foam protection	√	✓	√	√	✓	√	-
Detailed English manual (on CD)	√	✓	√	√	√	√	installed
Analyzer Software for MAC-OS, Linux and Windows (on CD)	-	√	√	✓	✓	√	installed
SMA tool	-	-	-	-	-	√	√
Available Options (extra charge)				1			
Option 001 (1MB memory expansion)	-	-	-	-	✓	√	harddisk
Option 005 (12Bit DDC for ultra high sensitivity)	-	-	-	-	-	√	installed
Option 006 (Isotropic static magnetic field sensor)(1)	-	-	-	-	-	√	-
Option 008 (20MHz expansion. New range: 1Hz-20MHz)	-	-	-	-	-	√	installed
Option 009 (24Bit resolution for Option 006)	-	-	-	-	-	√	-
Option 010 (30MHz expansion. New range: 1KHz-30MHz)	-	-	-	-	-	√	√
Option UBBV2 (40dB external preamplifier DC-8GHz)	-	-	-	-	-	√	√
Optional Accessories							
USB Cable (Special Version)	-	✓	√	✓	✓	√	installed
3000mAh Lithium Polymer (LiPo) Power-Battery	✓	√	√	√	√	√	-
Car Power Adapter (operate or charge via cigarette lighter)	√	√	√	√	√	√	-
Outdoor Rubber Protection (perfect for outdoor usage)	√	√	√	√	√	√	-
Pistol Grip / Miniature Tripod	√	√	√	√	√	√	-
Aluminum Tripod (big version)	√	√	√	√	√	√	-
DC-Blocker (protects the input against DC voltage)	-	-	-	-	-	√	√
20dB Attenuator (offers a higher maximum voltage up to 2V)	-	-	-	-	-	√	√
PBS1 Near Field Probe Set (passive)	-	-	-	-	-	√	√
PBS2 Near Field Probe Set (active, incl. UBBV2 preamplifier)	-	-	-	-	-	√	· ✓
ADP1 Active Differential Probe (conductive measurement)	-	-	-	-	-	√	√
GEO10 Vibrationsensor (4Hz-1kHz)	-	-	-	-	-	√	· ✓
GEO14 Vibrationsensor (10Hz-1kHz)	-	-	-	-	-	√	√
Calibration Certificate	√	√	√	√	√	√	√
Heavy Plastic Carrying Case	√	✓	√	√	√	√	-

⁽¹⁾ Preliminary specifications dated 01.07.2011. Range, sensitivity and accuracy can change depending on frequency, setup, antenna and used parameters. Precision datas are based on Aaronias calibration-reference under specific test conditions. Unless otherwise stated, these specifications are according to the following reference conditions: Ambient temperature 22±3°C, relative air humidity 40% to 60%, continuous wave signal (CW),
















NF-XFR NF-5030

Option 006 offers a range of 100µG-6G (10nT-600µT). You can "zero" the static field sensor (Option 006) by using our "Zero Gauss" chamber.

NF standard: 1MHz. Only with option 010 up to 30MHz. NF standard: 1nT. Only with option 005 down to 1pT. NF standard 2µV. Only with option 005 down to 200nV. NF standard: 200mV. Only with optional 20dB

⁽²⁾ Attenuator up to 2V.

Recommended accessories for Aaronia Spectrum Analyzer

Heavy Plastic Carrycase PRO

Shock resistant, heavy version with padding. Offers spaces for 2 SPECTRAN units with all accessories and a HyperLOG 70xx or 60xx antenna. A MUST for the professional user or outdoor usage!

Order/Art.-No.: 243



Calibration Certificate

Available for all SPECTRAN® units. With detailed calibration sheet.

Order/Art.-No.: 784



3000mAh LiPo Power-Battery

Offers a MUCH higher runtime of your SPECTRAN (up to 400%). Strongly recommended for autonomic measurement! The 1300mAh standard-battery will be replaced.

Order/Art.-No.: 254



Pistol grip / miniature tripod

Detachable handle with super-practical miniature tripod mode: this handle is attachable to the backside of the unit and allows optimal handling (esp. for directional measurement) and even fixed installation of the unit. STRONGLY recommended for PC use!

Order/Art.-No.: 280



USB Cable (Special Version)

To connect your Spectran to the PC. Special version with high performance EMC-ferrite. STRONGLY recommended for PC use!

Order/Art.-No.: 774



Car power adapter for mobile use

With power-LED. For charging batteries or operating our units in your car, including special plug.

Order/Art.-No.: 260



Aluminum tripod

Height adjustable, high stability. STRON-GLY recommended for PC use! Max. height: 105cm.

Order/Art.-No.: 281



Protection rubber

Protect and personalize your SPECTRAN with a sturdy rubber case and keep it scratch-n-dent free. Allows full access to all functions.

Order/Art.-No.: 290



DC-Blocker (SMA)

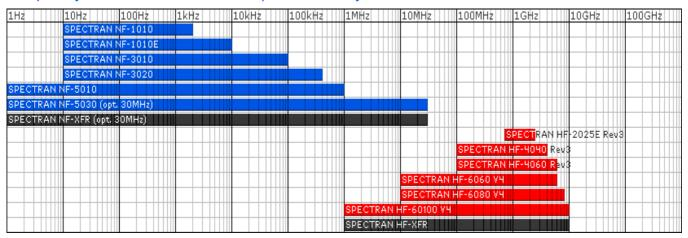
It prevents the RF-input of the SPECTRAN to be destroyed by the DC-voltages of f.e. DSL/ISDN lines.

Order/Art.-No.: 778

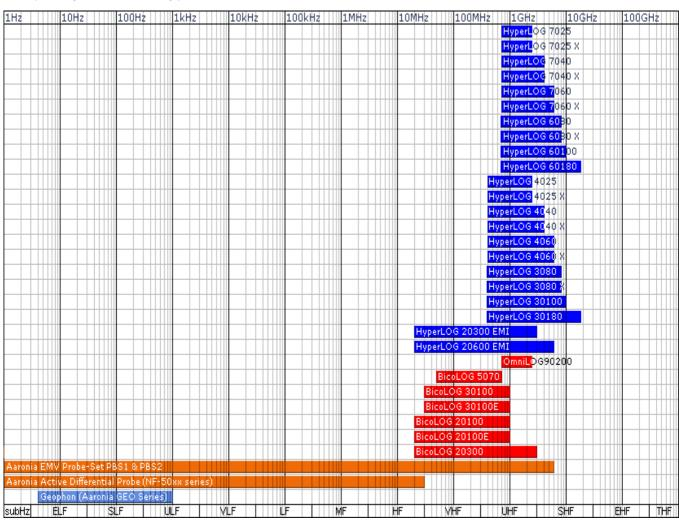


Frequency overview Analyzer & Antennas

Frequency Overview SPECTRAN Spectrum Analyzer



Frequency Overview HyperLOG and BicoLOG Antennas and Probes



References

User of Aaronia Antennas and Spectrum Analyzers (Examples)

Government, Military, aeronautic, astronautic

- NATO, Belgien
- Boeing, USA
- Airbus, Hamburg
- Bund (Bundeswehr), Leer
- Bundeswehr (Technische Aufklärung), Hof
- Lufthansa, Hamburg
- DLR (Deutsches Zentrum für Luft- und Raumfahrt, Stuttgart
- Eurocontrol (Flugüberwachung), Belgien
- Australian Government Department of Defence, Australien
- EADS (European Aeronautic Defence & Space Company)
 GmbH, Ulm
- · Institut für Luft- und Raumfahrtmedizin, Köln
- Deutscher Wetterdienst, Tauche
- Polizeipräsidium, Bonn
- Landesamt f
 ür Umweltschutz Sachsen-Anhalt, Halle
- Zentrale Polizeitechnische Dienste, NRW
- Bundesamt f
 ür Verfassungsschutz, K
 öln
- BEV (Bundesamt f
 ür Eich- und Vermessungswesen)

Research/Development, Science and Universitys

- Deutsches Forschungszentrum für Künstliche Intelligenz, Kaiserslautern
- Universität Freiburg
- Indonesien Institute of Sience, Indonesien
- Max-Planck-Institut f
 ür Polymerforschung, Mainz
- Los Alamos National Labratory, USA
- · University of Bahrain, Bahrain
- University of Florida, USA
- Universität Erlangen, Erlangen
- · Universität Hannover, Hannover
- University of Newcastle, Großbritannien
- Universität Strasbourg, Frankreich
- · Universität Frankfurt, Frankfurt
- Uni München Fakultät für Physik, Garching
- Technische Universität Hamburg, Hamburg
- Max-Planck Institut f
 ür Radioastronomie, Bad M
 ünstereifel
- Max-Planck-Institut f
 ür Quantenoptik, Garching
- Max-Planck-Institut f
 ür Kernphysik, Heidelberg
- Max-Planck-Institut f
 ür Eisenforschung, D
 üsseldorf
- Forschungszentrum Karlsruhe, Karlsruhe

Industry

- Shell Oil Company, USA
- · ATI, USA
- Fedex, USA
- · Walt Disney, Kalifornien, USA
- · Agilent Technologies Co. Ltd., China
- Motorola, Brasilien
- IBM, Schweiz
- Audi AG. Neckarsulm
- BMW, München
- Daimler Chrysler AG, Bremen
- BASF, Ludwigshafen
- · Deutsche Bahn, Berlin
- Deutsche Telekom, Weiden
- Siemens AG, Erlangen
- Rohde & Schwarz, München
- Infineon, Österreich
- Philips Technologie GmbH, Aachen
- ThyssenKrupp, Stuttgart
- EnBW, Stuttgart
- · RTL Television, Köln
- Pro Sieben SAT 1, Unterföhring
- Channel 6, Großbritannien
- WDR, Köln
- NDR, Hamburg
- · SWR, Baden-Baden
- Bayerischer Rundfunk, München
- · Carl-Zeiss-Jena GmbH, Jena
- · Anritsu GmbH, Düsseldorf
- · Hewlett Packard, Dornach
- Robert Bosch GmbH, Plochingen
- Mercedes Benz, Österreich
- EnBW Kernkraftwerk GmbH, Neckarwestheim
- · AMD, Dresden
- Infineon Technologies, Regensburg
- Intel GmbH, Feldkirchen
- Philips Semiconductors, Nürnberg
- Hyundai Europe, Rüsselsheim
- · Saarschmiede GmbH, Völklingen
- Wilkinson Sword, Solingen
- IBM Deutschland, StuttgartVattenfall, Berlin
- · Fraport, Frankfurt

Visit us at Tradeshows/Conferences:



emv



Internationale Fachmesse und Kongress für Elektromagnetische Verträglichkeit Düsseldorf, 07.–09.02.2012



Aaronia Distributors



Aaronia USA, 651 Amberton Crossing Suwanee, Georgia 30024 USA Phone ++1 678-714-2000, Fax ++1 678-714-2092 Email:sales@aaroniausa.com URL:www.aaroniaUSA.com



Testpribor, Fabriciusa St. 30 Moscow 125363 Russia Phone ++7 495-225-67-37 Email: testpribor@test-expert.ru URL: www.test-expert.ru



Aaronia UK, Bellringer Road, Trentham, Lakes South, Stoke-on-Trent, ST4 8GB Staffordshire, UK Phone ++44(0)845-4379092, Fax ++44(0)870-8700001 Email:sales@aaronia.co.uk URL:www.aaronia.co.uk



Aimil Ltd, B-906, BSEL Tech Park, Opp. Vashi Rly Stn, 400705 Vashi, Navi Mumbai, India Phone ++91 22 3918 3554, Fax ++91 22 3918 3562 Email:sanjayagarwal@aimil.com URL:www.aimil.com



Aaronia Australia Measurement Innovation Py Ltd Perth - Western Australia Phone ++61 (8) 9437 2550, Fax ++61 (8) 9437 2551 Email: info@measurement.net.au URL: www.measurement.net.au



Aaronia Israel, Johanan Hasandlar St. 44641 Kfar-Sava, Israel Phone ++972 72 2500 290, Fax ++972 9 7654 264 Email: kobi@aaronia.co.il URL: www.aaronia.co.il



Made in Germany

Aaronia AG, Gewerbegebiet Aaronia AG, DE-54597 Strickscheid, Germany Phone ++49(0)6556-93033, Fax ++49(0)6556-93034 Email:mail@aaronia.de URL:www.aaronia.com

Spectran[®]

HyperLOG®

BicoLOG[®]

OmniLOG®

Aaronia-Shield®

Aaronia X-Dream[®]

MagnoShield[®]

IsoLOG®